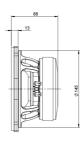


6PS44 8Ω

LF Drivers - 6.5 Inches





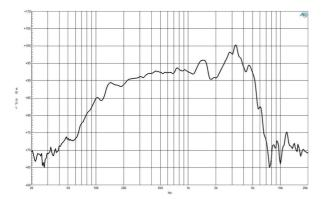


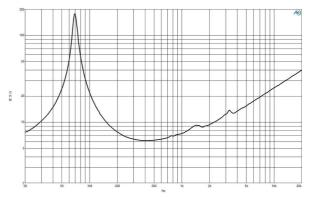
- 400W continuous power capacity
 44 mm (1.7 in) copper voice coil
 70 5000 Hz frequency resposnse

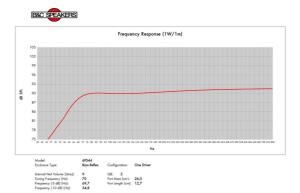
- 93 dB sensitivity



LF Drivers- 6.5 Inches







SPECIFICATIONS

Nominal Diameter	170 mm (6.69 in)
Nominal Impedance	8 Ω
Minimum Impedance	6.0 Ω
Nominal Power Handling ¹	200 W
Continuous power handling ²	400 W
Sensitivity (1W/1m) ³	93.0 dB
Frequency Range	70 - 5000 Hz
Voice Coil Diameter	44 mm (1.73 in)
Winding Material	Copper
Former Material	Glass Fibre
Winding Depth	12.0 mm (0.49 in)
Magnetic Gap Depth	6.0 mm (0.24 in)
Flux Density	1.25 T

DESIGN

Surround Shape	Roll
Cone Shape	Radial
Magnet Material	Ferrite
Spider	Single
Pole Design	Straight Pole
Woofer Cone Treatment WP W	aterproof Front Side
Recommended Enclosure	9.0 dm ³ (0.32 ft ³)
Recommended Tuning	70 Hz

PARAMETERS⁴

Resonance Frequency	71 Hz
Re	5.3 Ω
Qes	0.34
Qms	12.5
Qts	0.33
Vas	7.0 dm ³ (0.25 ft ³)
Sd	132.0 cm ² (20.46 in ²)
ηο	0.7 %
Xmax	± 4.5 mm
Xvar	± 6.0 mm
Mms	18.0 g
Bl	11.0 Txm
Le	0.7 mH
EBP	208 Hz

MOUNTING AND SHIPPING INFO

SERVICE KIT

Overall Diameter	187 mm (7.36 in)	
Bolt Circle Diameter	172 mm (6.77 in)	
Baffle Cutout Diameter	145.0 mm (5.71 in)	
Depth	88 mm (3.46 in)	
Flange and Gasket Thicknes	3S 13 mm (0.51 in)	
Air Volume Occupied by Driv		
	0.9 dm ³ (0.03 ft ³)	
Net Weight	2.35 kg (5.18 lb)	
Shipping Units	1	
Shipping Weight	2.55 kg (5.62 lb)	
Shipping Box 210x210x125 mm	(8 27x8 27x4 92 in)	

- 2 hours test made with continuous pink noise signal within the range Fs-10Fs. Power calculated on rated minumum impedance. Loudspeaker in free air.
 Power on Continuous Program is defined as 3 dB greater than the Nominal rating.
 Applied RMS Voltage is set to 2.83 V for 8 ohms Nominal Impedance.
 Thiele-Small parameters are measured after a high level 20 Hz sine wave preconditioning test.