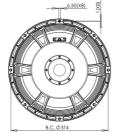
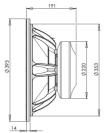


15TBW100

LF Drivers - 15.0 Inches



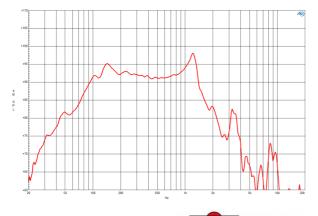


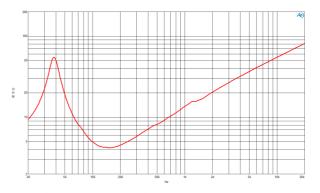


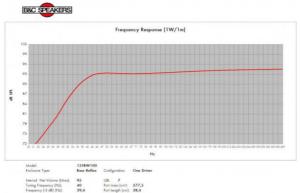
- 3000 W continuous program power capacity
- 100 mm (4 in) split winding copper voice coil
- 40 1500 Hz response
- 95 dB sensitivityDouble silicone spider with optimized compliance
- Ventilated voice coil gap for reduced power compression
- Aluminium demodulating ring for very low distortion



LF Drivers- 15.0 Inches







Excursion Limited Maximum SPL or 1 meter (dB): 122,7 equal to 773,2 Worts (Bass Band Fower Rating)
Thermal Limited Maximum SPL or 1 meter (dB): 126,3 equal to 1300,0 Worts (Mid Band Fower Rating)

SPECIFICATIONS

Nominal Diameter	380 mm (15.0 in)
Nominal Impedance	4 Ω
Minimum Impedance	4.2 Ω
Nominal Power Handling ¹	1500 W
Continuous power handling ²	3000 W
Sensitivity (1W/1m) ³	95.0 dB
Frequency Range	40 - 1500 Hz
Voice Coil Diameter	100 mm (4.0 in)
Winding Material	Copper
Former Material	Glass Fibre
Winding Depth	31.0 mm (1.22 in)
Magnetic Gap Depth	15.0 mm (0.59 in)
Flux Density	1.15 T

DESIGN

Surround Shape	Triple Roll
Cone Shape	Radial
Magnet Material	Ferrite
Spider	Double Silicone
Pole Design	T-Pole
Woofer Cone Treatment TWP W	/aterproof Both Sides
Recommended Enclosure	95.0 dm ³ (3.35 ft ³)
Recommended Tuning	40 Hz

PARAMETERS⁴

Resonance Frequency	39 Hz
Re	3.2 Ω
Qes	0.3
Qms	5.55
Qts	0.28
Vas	88.0 dm ³ (3.11 ft ³)
Sd	855.0 cm ² (132.5 in ²)
ηο	1.64 %
Xmax	± 12.0 mm
Xvar	± 13.5 mm
Mms	197.0 g
BI	22.56 Txm
Le	1.64 mH
EBP	130 Hz

MOUNTING AND SHIPPING INFO

SERVICE KIT

Overall Diameter	393 mm (15.5 in)	Reco	one kit
Bolt Circle Diameter	374 mm (14.7 in)		
Baffle Cutout Diameter	354.0 mm (13.9 in)		
Depth	191 mm (7.52 in)		
Flange and Gasket Thickness	14 mm (0.55 in)		
Air Volume Occupied by Drive			
	6.0 dm ³ (0.21 ft ³)		
Net Weight	12.2 kg (26.9 lb)		
Shipping Units	1		
Shipping Weight	13.5 kg (29.76 lb)		
Shipping Box 425x425x224 mm (16	.73x16.73x8.82 in)		

- 2 hours test made with continuous pink noise signal within the range Fs-10Fs. Power calculated on rated minumum impedance. Loudspeaker in free air.
 Power on Continuous Program is defined as 3 dB greater than the Nominal rating.
 Applied RMS Voltage is set to 2V for 4 ohms Nominal Impedance.
 Thiele-Small parameters are measured after a high level 20 Hz sine wave preconditioning test.